
Unlock the Secrets of Gifting to In-Laws: The Ultimate Guide to Finding the Perfect Present

- 1. Consider the Occasion: Birthdays, anniversaries, holidays, and special achievements are all appropriate times to express your appreciation with a thoughtful gift. Avoid gifting for minor or everyday events to maintain the significance of the occasion.
- Respect Cultural and Personal Preferences: Take the time to understand your in-laws' cultural background, religious beliefs, and personal preferences. A gift that aligns with their values and interests will be more deeply appreciated.
- 3. Set a Reasonable Budget: While it's important to convey your thoughtfulness and generosity, it's equally crucial to set a budget that you're comfortable with. Avoid overspending or creating a sense of obligation.



Gifts for In Laws (Gifting Guru- How to choose just the right gift for the right recipient on any occasion

Book 3) by Eva-Maria Kreis

★ ★ ★ ★ ★ 5 out of 5 Language : English File size : 2046 KB Text-to-Speech : Enabled Screen Reader : Supported Enhanced typesetting: Enabled Word Wise : Enabled Print length : 3 pages Lending : Enabled


- 4. Personalize the Gift: Add a personal touch to your present by including a handwritten note, engraving it with a meaningful message, or customizing it with their favorite colors or hobbies. This thoughtful gesture will convey your affection and create lasting memories.
- 5. Avoid Controversial or Inappropriate Gifts: Steer clear of gifts that could be perceived as offensive, politically charged, or overly personal. Instead, focus on presents that bring joy, relaxation, or practical benefits.
- Observe and Listen: Pay attention to the conversations and activities
 your in-laws engage in. This will give you valuable insights into their
 interests, passions, and hobbies, helping you tailor your gift selection
 accordingly.
- 2. Ask for Suggestions: If you're unsure about their preferences, consider asking them directly or hinting at your intentions to gift them something special. This approach ensures you don't end up gifting something they already have or don't need.
- 3. Consider Their Personality and Interests: Are they avid gardeners, foodies, or tech enthusiasts? Matching their interests with a thoughtful gift will demonstrate that you care about their individuality and want to bring them joy.
- 4. Choose High-Quality Items: It's worth investing in a gift that will last and be appreciated for years to come. Opt for high-quality materials,

- craftsmanship, and brands that align with your in-laws' discerning tastes.
- 5. Think Practical and Sentimental: A practical gift can solve a problem or fulfill a need, while a sentimental gift can evoke fond memories or express your appreciation. Consider a balance of both types to create a memorable present.
- Personalized Gifts: Create lasting keepsakes by customizing a photo album, engraved jewelry, or a monogrammed home décor item with their names or a special message.
- 2. **Experiences:** Offer the gift of unforgettable moments by gifting concert tickets, cooking classes, or a weekend getaway tailored to their interests.
- 3. **Home Décor and Accessories:** Enhance their living space with elegant artwork, plush throws, or a cozy reading nook that reflects their personal style.
- 4. **Gourmet Delicacies:** Indulge their palates with a gourmet gift basket filled with artisanal cheeses, fine wines, or exotic chocolates.
- 5. **Wellness and Relaxation:** Promote their wellbeing with a massage, spa day, or subscription to a meditation app to help them unwind and recharge.
- 6. **Subscription Boxes:** Cater to their hobbies with a subscription box tailored to their passions, such as gardening, cooking, or beauty products.

- 7. **Tech Gadgets:** Surprise them with the latest tech gadgets, such as a smart home device, wireless headphones, or a digital photo frame to bridge the technological divide.
- 8. **Books and Educational Resources:** Gift them inspiring books, educational courses, or documentaries that align with their intellectual pursuits and interests.
- 9. **Charitable Donations:** Make a charitable donation in their name to a cause they care about, demonstrating your support for their values and creating a meaningful impact.
- 10. Personalized Gift Cards: Provide them with the flexibility to choose exactly what they want by gifting a personalized gift card to their favorite store or restaurant.

Navigating the complexities of gifting to in-laws is a delicate art that requires a balance of thoughtfulness, respect, and impeccable taste. By embracing the strategies and gift ideas outlined in this comprehensive guide, you can confidently select the perfect presents that will not only delight your extended family but also strengthen your familial bonds. Remember, it's not the monetary value of the gift that matters most, but the sentiment and care you put into choosing it. With "Gifts For In Laws Gifting Guru" as your trusted companion, you'll become the ultimate gifting guru, leaving a lasting impression on your in-laws and establishing a harmonious family dynamic.

Gifts for In Laws (Gifting Guru- How to choose just the right gift for the right recipient on any occasion Book 3)



by Eva-Maria Kreis

Print length

Lending

★★★★★ 5 out of 5
Language : English
File size : 2046 KB
Text-to-Speech : Enabled
Screen Reader : Supported
Enhanced typesetting : Enabled
Word Wise : Enabled




: 3 pages: Enabled



Becoming Sports Agent Masters At Work: The Ultimate Guide

What is a Sports Agent? A sports agent is a person who represents athletes in their dealings with teams, leagues, and other businesses. Sports...



The Dead Girls: A Haunting and Unforgettable Literary Masterpiece

A Chilling and Captivating Tale Prepare to be captivated by Selva Almada's haunting and atmospheric novel, 'The Dead Girls.' This...